

PROJECT SUMMARY

Hindley

M. Musiol K. Wood, A. Bennett

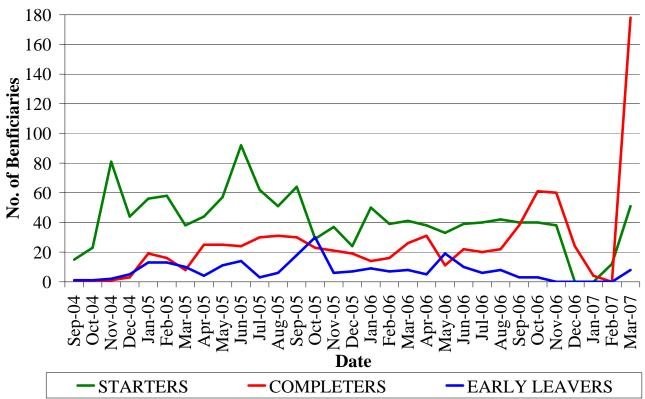












Starters, Completers and Early Leavers Per Month

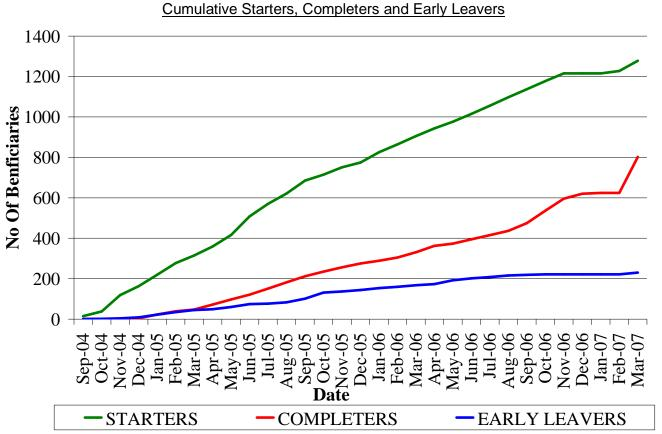
- o Most months, Hindley started between 35 and 60 beneficiaries on the PS Plus 2 project.
- Up until the last 6 months of the project (project closure), no more than 40 beneficiaries were completing the PS plus 2 project per month

Research and Statistics Team PS Plus 17/10/08 Page 2 of 20









- o Nearly 1300 beneficiaries were started on PS Plus 2 in Hindley.
- Over 1000 beneficiaries finished in Hindley 802 completed the project and 230 left the project early.

Research and Statistics Team PS Plus 17/10/08 Page 3 of 20







Reasons for Early Leavers		
Disengaged; 1; 0% Too Many Absconded; 2; 1% Barriers; 1; 0%	Other reasons given for beneficiaries leaving the project early:	
Unknown; 2; 1%	Reason for leaving	No. of beneficiaries
	Ineligible	11
Decided not to	Other	10
continue on Project; 11; 5%	No return from court	6
	Bailed	4
	Mental health	3
Other; 43; 19% –	Went to court no return	3
	File held in abeyance	2
Transferred to Non	OPTED OUT	2
PS Plus	Released from court on appeal	2
Establishment; 170; 74%	TOTAL	43

Reasons for Early Leavers

o Of the 230 beneficiaries who left the project early, 74% (170) transferred to a Non-PS Plus establishment.

o 11 beneficiaries decided not to continue on the project.

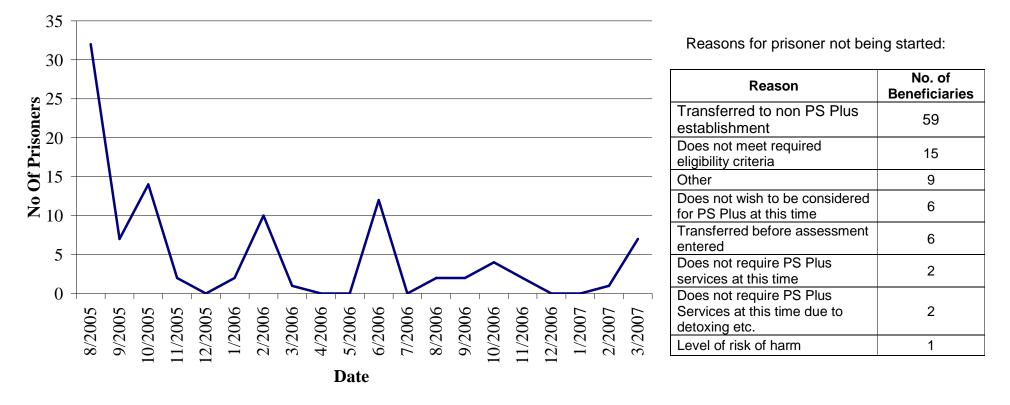
Research and Statistics Team PS Plus 17/10/08 Page 4 of 20







Non-Starters Per Month



• With the exception of August 2004, less than 15 prisoners were seen and deemed unsuitable for the project each month.

• Of the 100 prisoners not started, 59 transferred to a non PS Plus establishment.

Research and Statistics Team PS Plus 17/10/08 Page 5 of 20







Ethnic Breakdown of prisoners not started Nationality of Prisoners Not Started Black British, 3, White Other, 2, 3% 2% No. of **Nationality** Asian or Asian beneficiaries British, 3, 3% Unknown 55 32 United Kingdom Somalia 5 Irish Republic Mixed Race, 5, 3 5% Bangladesh 1 1 Iran Pakistan 1 South Africa 1 White - British, Turkey 1 15, 15% TOTAL 100 Unknown, 72, 72%

- The majority of the prisoners not started on the PS Plus project had unknown ethnic origin (72%) and unknown nationality (55%).
- Where ethnic origin and nationality were known, the majority were White-British (15 prisoners) and from United Kingdom (32 prisoners).
- Ethnic Minorities account for 13% (13 prisoners) of the prisoners not started.

Research and Statistics Team
PS Plus
17/10/08

Page 6 of 20

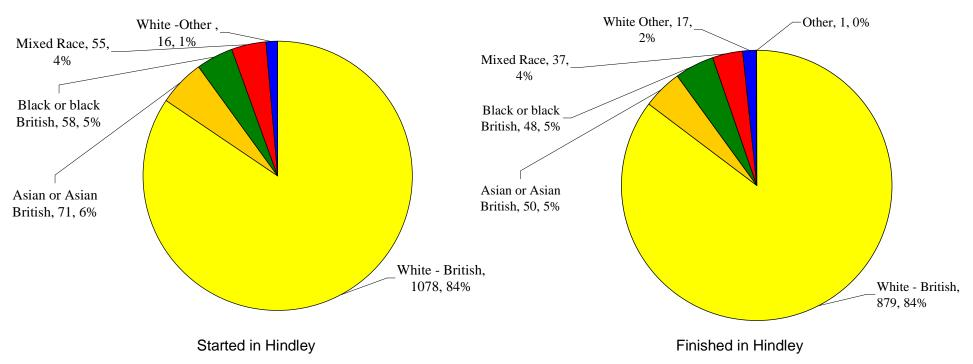






Beneficiaries Started On PS Plus

Ethnic Breakdown of Beneficiaries in Hindley



- 84% (1078) of the beneficiaries who started and 84% (879) of the beneficiaries who finished in Hindley were White-British.
- 16% (200) of the beneficiaries who started and 16% (152) of the beneficiaries who finished in Hindley were from ethnic minorities.

Research and Statistics Team
PS Plus
17/10/08

Page 7 of 20







Nationality Breakdown of Beneficiaries in Hindley

ç	Starting in Hindley		
Nationality	onality No. of beneficiaries		
United Kingdom	730		
Unknown	282		
Britain	249		
Other	9		
Irish Republic	1		
India	1		
United Arab Emirates	1		
Algeria	1		
Brazil	1		
Somalia	1		
Oman	1		
Zimbabwe	1		
TOTAL	1278		

Finishing in Hindley		
Nationality	No. of beneficiaries	
United Kingdom	548	
Unknown	256	
Britain	221	
Irish Republic	1	
Jamaica	1	
England	1	
Zimbabwe	1	
Algeria	1	
Bangladesh	1	
Brazil	1	
TOTAL	1032	

- o 77% (979) of the beneficiaries started in Hindley stated that their Nationality is United Kingdom or British.
- o 75% (770) of the beneficiaries who finished in Hindley stated that their Nationality is United Kingdom, British or English.
- The nationalities of 282 of the beneficiaries started in Hindley and 256 of the beneficiaries that finished in Hindley are 0 unknown.

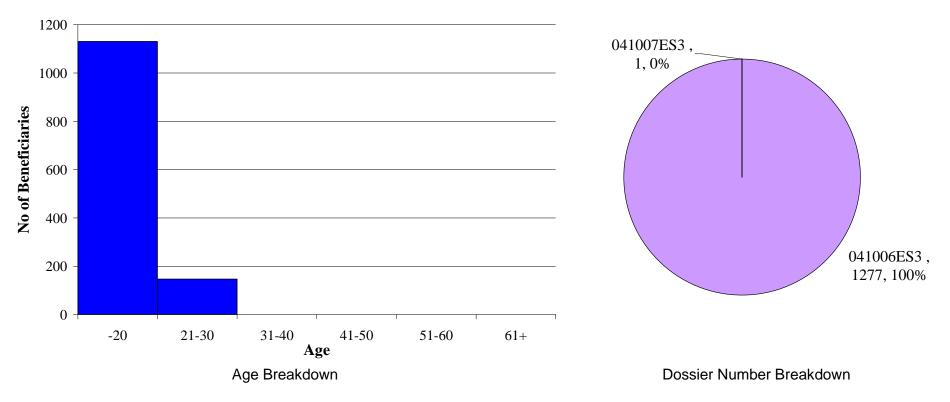
Page 8 of 20







Age and Dossier Number of Beneficiaries on Starting PS Plus 2



- The average (mean) age of the beneficiaries started in Hindley is 18 years and 5 months. The average (mode) age group is -20 years old.
- More than 99% (1277) of the beneficiaries are in the ESF Group 041006ES3 (male beneficiaries aged under 28).

Research and Statistics Team PS Plus 17/10/08 Page 9 of 20





- $\circ~$ 6 of the beneficiaries who started in Hindley were classified as being disabled.
- \circ 3 of the beneficiaries who finished in Hindley were classified as being disabled.

Research and Statistics Team
PS Plus
17/10/08

Page 10 of 20







100% 90% 80% 70% Percentage 60% 50% 40% 30% 20% 10% Housing Fundoment Relationship Drugs Alcohol Bellaviour Health Education Finance vife Area

Needs of the Beneficiaries Started in Hindley

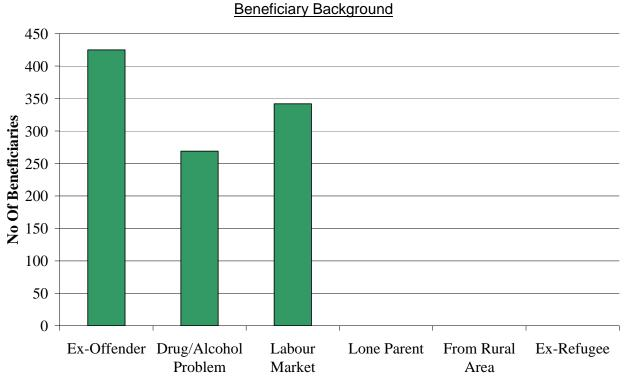
- Almost every beneficiary who started in Hindley needed help with employment and over 90% needed help with education.
- o Over 50% of the beneficiaries who started in Hindley needed help with behaviour issues.
- Over 40% of the beneficiaries who started in Hindley needed help with drugs issues.

Research and Statistics Team PS Plus 17/10/08 Page 11 of 20









Background

- o Over 400 of the beneficiaries who started in Hindley were ex-offenders.
- Nearly 350 of the beneficiaries who started in Hindley are on the labour market.
- Over 250 of the beneficiaries who started in Hindley had drug or alcohol related problems.

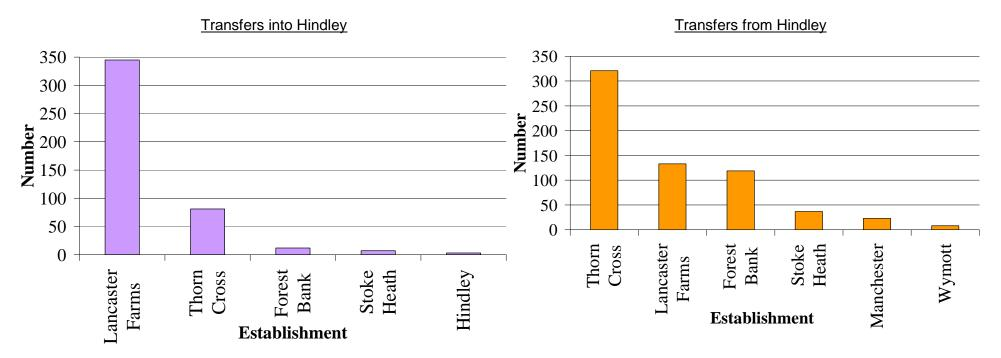
Research and Statistics Team PS Plus 17/10/08 Page 12 of 20







Transfers from other PS Plus Establishments



- 448 beneficiaries have transferred into Hindley 77% transferred to Hindley from Lancaster Farms.
- 664 beneficiaries have transferred from Hindley 86% transferred from Hindley to Thorn Cross, Lancaster Farms and Forest Bank.

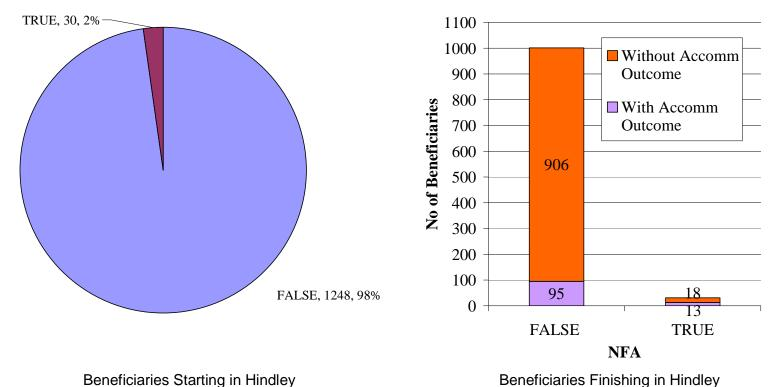
Research and Statistics Team PS Plus 17/10/08 Page 13 of 20







Beneficiaries that have No Fixed Abode



2% (30) of the beneficiaries started in Hindley were classed as having no fixed abode on starting the project.

 31 beneficiaries were classed as having no fixed abode on finishing the project. Of these,13 had an accommodation outcome secured.

Research and Statistics Team
PS Plus
17/10/08

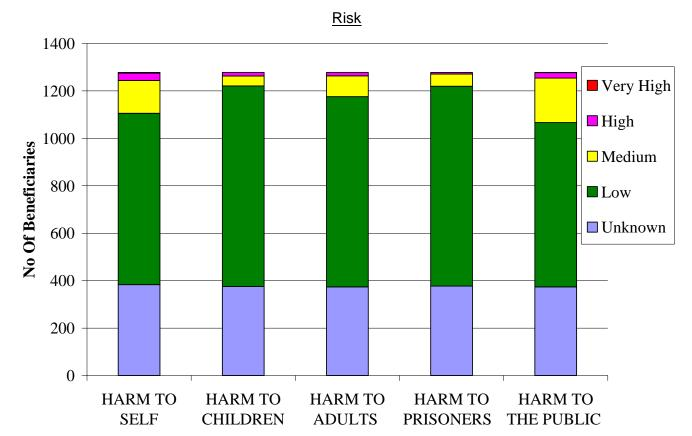
0

Page 14 of 20









- o For almost 400 beneficiaries, the level of risk of harm is unknown.
- Where risk is known, the majority of the beneficiaries are low risk prisoners.

Research and Statistics Team PS Plus 17/10/08 Page 15 of 20







Soft Outcomes Gained

Soft Outcome	No. of beneficiaries	Soft Outcome	No. of beneficiaries
Fresh Start Interview	146	FOR Motivational Programme	6
Non-NVQs Gained While In Prison	143	CV Written on Own	5
CV Assisted	112	Temporary Accommodation	4
Accessed Beneficiary Fund	105	Work Experience In Custody	3
IAG Assistance	98	Work Experience On Release	3
Job Club	88	Progress To Work Programme	2
Fresh Start Programme	64	Other Programme	2
Other Motivational Programme	50	Advice On Disclosure	2
Attended ECDL	28	Debt Management	2
Progress To Work Interview	24	New Deal Programme	1
NVQs Gained While In Prison	17	New Deal Interview	1
Job Interview	15	Rent Arrears Addressed	1
FE College Interview	8	TOTAL	930

o 930 soft outcomes were gained by Hindley beneficiaries.

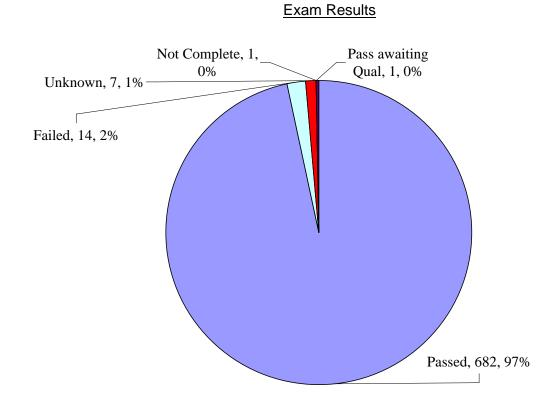
- o 143 beneficiaries gained non-NVQ qualifications while in prison.
- o 112 beneficiaries had assistance writing a CV.
- Beneficiaries in Hindley attended 194 interviews Fresh Start, Progress to Work, Job, Further Education and New Deal interviews.
- o 105 beneficiaries utilised the Beneficiary Access Fund.

Research and Statistics Team PS Plus 17/10/08 Page 16 of 20









- o 97% (683) of the exams taken were passed.
- Only 14 exams (2%) were failed.

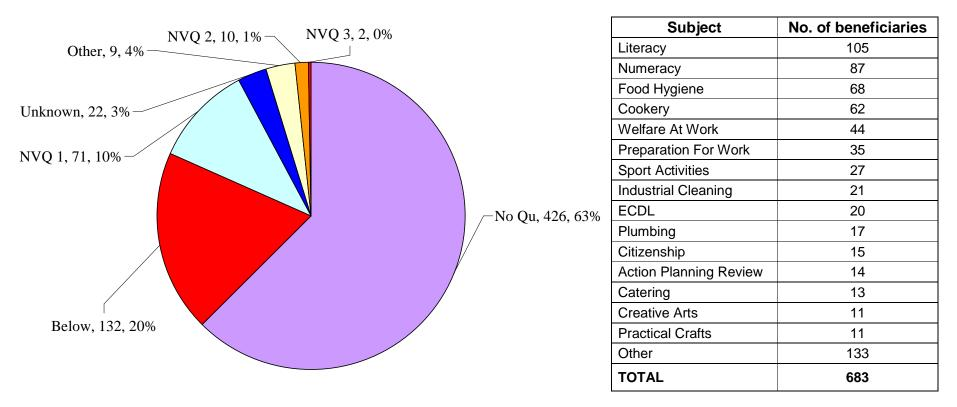
Research and Statistics Team PS Plus 17/10/08 Page 17 of 20







NVQ Equivalence for Passed Subjects



o 83 NVQ levels 1, 2 and 3 have been gained by beneficiaries in Hindley.

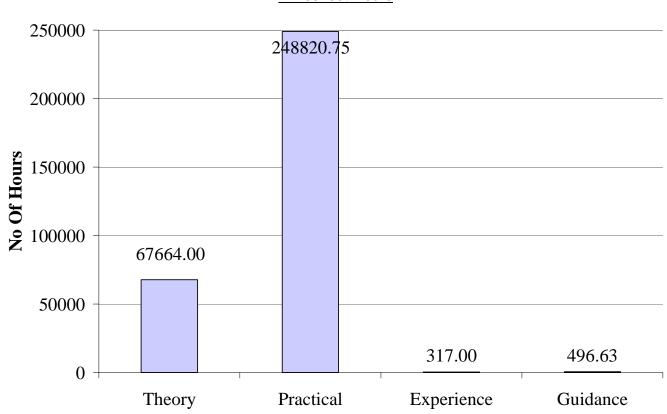
o 192 adult literacy and numeracy courses have been completed.

Research and Statistics Team PS Plus 17/10/08 Page 18 of 20









Timesheet Hours

- o 317,298 hours were collected from PS Plus beneficiaries.
- \circ 248,821 (78%) of the hours collected were for practical activities.

Research and Statistics Team PS Plus 17/10/08 Page 19 of 20







120 100 90 18 100 80 26 70 No Of Outcomes 17 80 No Of Outcomes 60 50 60 40 79 84 40 30 58 20 20 10 2 0 0 0 Education/Training Full Time Part Time Self Employment Voluntary Accomodation Secured On Release Employment Employment Employment Outcome Evidenced Outcome Removed ■ ETE Evidenced ETE Removed

Hard Outcomes

- 180 hard , training and employment (ETE) outcomes have been recorded at Hindley with evidence for 141 of these outcomes (78% evidence for outcome rate).
- 110 hard accommodation outcomes have been recorded with evidence for 84 outcomes (76% evidence for outcome rate).

Research and Statistics Team PS Plus 17/10/08 Page 20 of 20

